

# LABORATORY MEASUREMENT OF THE REDUCTION OF TRANSMITTED IMPACT SOUND OF A FLOOR COVERING

Test report ID: T2119-2, T2119-4, T2119-5 and T2119-6
Report prepared by:
Mr Gian Schmid
Dr Andrew Hall

# AUCKLAND UNISERVICES LIMITED a wholly owned company of THE UNIVERSITY OF AUCKLAND



Laboratory measurements of the reduction of transmitted impact sound by floor coverings on a heavyweight reference floor

Client: Autodec Date of test: 15 July 2020

Test rooms: Reverberation Chambers A and B

Description and identification of the test specimen and test arrangement:

Flooring wearing surface: Simlay plus/Bounce 470 underlay only

Flooring underlay: Simlay plus/Bounce 470 underlay Adhesive: Pressure sensitive adhesive Giltgrip 66 Underlay adhered to concrete reference slab.

Sample dimensions: 4 samples each measuring 300mm x 700mm

Dimensions of floor: 3.2m x 3.2m

Source chamber: Chamber A, receiving chamber: Chamber B . Test specimen installed by client. Curing times: 15mins

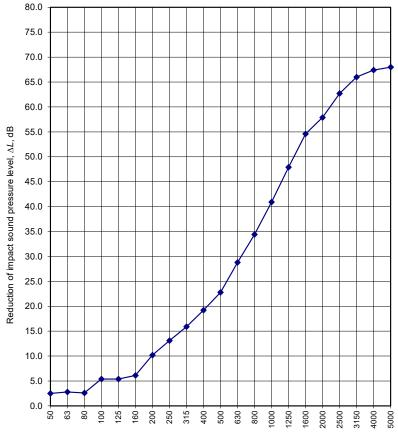
Deviation from standard: The bare test floor used is of uniform thickness for an area of 2.6m x 2.6m. The description of bare test floor given in the full report.

Air temp in the test rooms: 16 °C Air humidity in test rooms: 68 % Receiving room volume: 153 m<sup>3</sup>

	$L_{n,0}$	$\Delta L$
Frequency	One-third	One-third
f	octave	octave
Hz	dB	dB
50	53.2	2.5
63	50.4	2.8
80	56.6	2.6
100	61.0	5.4
125	67.1	5.4
160	65.6	6.1
200	67.9	10.2
250	68.3	13.1
315	70.4	15.9
400	72.9	19.2
500	80.1	22.8
630	76.1	28.8
800	72.2	34.4
1000	73.0	40.9
1250	73.2	47.9
1600	78.6	54.6
2000	78.2	57.9
2500	76.4	62.7
3150	75.5	66.0
4000	72.0	67.4
5000	69.2	68.0

Notes: #N/A = Value not available. **Bold** values are used to calculate  $\Delta L_{\rm w}$ .

< indicates that the true value is lower.  $L_{n,0}$  are the bare floor impact sound levels.



Frequency, f, Hz

Rating according to ISO 717-2:

 $\Delta L_{\rm w}$  = 26 dB

 $C_{I,\Delta}$  = 12 dB

 $C_{I,r} = 0 \text{ dB}$ 

 $C_{1,50-2500} = 1 \text{ dB}$ 

These results are based on a test made with an artificial source under laboratory conditions (engineering Method) with the specified reference floor.

No. of test report: **T2119-2**Name of test institute: University of Auckland Acoustics Testing Service.

Date: 18-August-2021

Signature: //





Laboratory measurements of the reduction of transmitted impact sound by floor coverings on a heavyweight reference floor

Client: Autodec Date of test: 16 July 2020

Test rooms: Reverberation Chambers A and B

Description and identification of the test specimen and test arrangement:

Flooring wearing surface: Carthage 4 with Integra HP and a Loop pile adhered to Simplay Plus/Bounce 470

80.0

75.0

70.0 65.0 60.0

뜅 55.0

Adhesive: Carpet adhesive Giltgrip 22 (cure time >24hrs)
Flooring underlay: Simplay Plus/Bounce 470 underlay
Adhesive: Pressure sensitive adhesive Giltgrip 66
Underlay adhered to concrete reference slab.

Sample dimensions: 4 samples each measuring 300mm x 700mm

Dimensions of floor: 3.2m x 3.2m

Source chamber: Chamber A, receiving chamber: Chamber B . Test specimen installed by client. Curing times: 15mins

Deviation from standard: The bare test floor used is of uniform thickness for an area of 2.6m x 2.6m. The description of bare test floor given in the full report

Air temp in the test rooms: 16 °C Air humidity in test rooms: 68 % Receiving room volume: 153 m<sup>3</sup>

	$L_{n,0}$	$\Delta L$
Frequency	One-third	One-third
f	octave	octave
Hz	dB	dB
50	53.2	5.7
63	50.4	6.5
80	56.6	6.4
100	61.0	11.7
125	67.1	14.7
160	65.6	19.5
200	67.9	22.3
250	68.3	25.3
315	70.4	34.3
400	72.9	40.5
500	80.1	47.2
630	76.1	54.6
800	72.2	60.7
1000	73.0	65.6
1250	73.2	67.7
1600	78.6	73.4
2000	78.2	75.2
2500	76.4	76.7
3150	75.5	76.6
4000	72.0	71.9
5000	69.2	71.2

Notes: #N/A = Value not available. **Bold** values are used to calculate  $\Delta L_{\rm w}$ .

< indicates that the true value is lower.  $L_{n,0}$  are the bare floor impact sound levels.

Frequency, f, Hz

Rating according to ISO 717-2:

 $\Delta L_{w} = 37 \text{ dB}$ 

 $C_{I,\Delta} = 13 \text{ dB}$ 

 $C_{I,r} = 2 \, dB$ 

 $C_{1.50-2500} = 2 \text{ dB}$ 

1000 -1250 -1600 -2500 -

These results are based on a test made with an artificial source under laboratory conditions (engineering Method) with the specified reference floor.

No. of test report: **T2119-4**Name of test institute: University of Auckland Acoustics Testing Service.

Date: 18-August-2021

: lu Sh



Laboratory measurements of the reduction of transmitted impact sound by floor coverings on a heavyweight reference floor

Client: Autodec Date of test: 16 July 2020

Test rooms: Reverberation Chambers A and B

Description and identification of the test specimen and test arrangement:

Flooring wearing surface: Westminster 42 Oz adhered to Simplay Plus/Bounce 470

Adhesive: Carpet adhesive Giltgrip 22 (cure time >24hrs) Flooring underlay: Simplay Plus/Bounce 470 underlay Adhesive: Pressure sensitive adhesive Giltgrip 66 Underlay adhered to concrete reference slab.

Sample dimensions: 4 samples each measuring 300mm x 700mm

Dimensions of floor: 3.2m x 3.2m

Source chamber: Chamber A, receiving chamber: Chamber B. Test specimen installed by client. Curing times: N/A

Deviation from standard: The bare test floor used is of uniform thickness for an area of 2.6m x 2.6m. The description of bare te

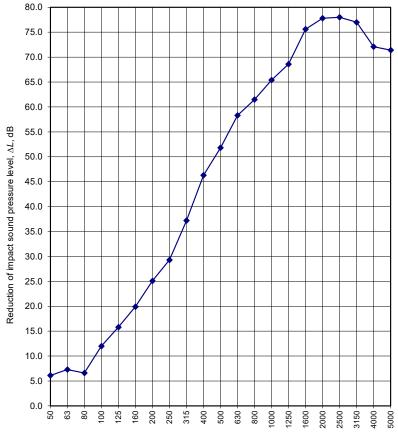
Deviation from standard: The bare test floor used is of uniform thickness for an area of 2.6m x 2.6m. The description of bare test floor given in the full report.

Air temp in the test rooms: 16 °C Air humidity in test rooms: 68 % Receiving room volume: 153 m<sup>3</sup>

	L n,0	$\Delta L$
Frequency	One-third	One-third
f	octave	octave
Hz	dB	dB
50	53.2	6.1
63	50.4	7.3
80	56.6	6.6
100	61.0	12.0
125	67.1	15.8
160	65.6	19.9
200	67.9	25.1
250	68.3	29.3
315	70.4	37.2
400	72.9	46.3
500	80.1	51.8
630	76.1	58.3
800	72.2	61.5
1000	73.0	65.4
1250	73.2	68.6
1600	78.6	75.6
2000	78.2	77.8
2500	76.4	78.0
3150	75.5	77.0
4000	72.0	72.1
5000	69.2	71.4

Notes: #N/A = Value not available. **Bold** values are used to calculate  $\Delta L_{\rm w}$ .

< indicates that the true value is lower. L  $_{n,0}$  are the bare floor impact sound levels.



Frequency, f, Hz

Rating according to ISO 717-2:

 $\Delta L_{\rm w}$  = 38 dB

 $C_{I,\Delta}$  = 14 dB

 $C_{I,r}$  = 2 dB

 $C_{1.50-2500} = 3 \text{ dB}$ 

These results are based on a test made with an artificial source under laboratory conditions (engineering Method) with the specified reference floor.

No. of test report: **T2119-5**Name of test institute: University of Auckland Acoustics Testing Service.

Date: 18-August-2021

Signature:

len Sh



Laboratory measurements of the reduction of transmitted impact sound by floor coverings on a heavyweight reference floor

Client: Autodec Date of test: 16 July 2020

Test rooms: Reverberation Chambers A and B

Description and identification of the test specimen and test arrangement:

Flooring wearing surface: Axminster 55 Oz adhered to Simplay Plus/Bounce 470

Adhesive: Carpet adhesive Giltgrip 22 (cure time >24hrs) Flooring underlay: Simplay Plus/Bounce 470 underlay Adhesive: Pressure sensitive adhesive Giltgrip 66 Underlay adhered to concrete reference slab.

Sample dimensions: 4 samples each measuring 300mm x 700mm

Dimensions of floor: 3.2m x 3.2m

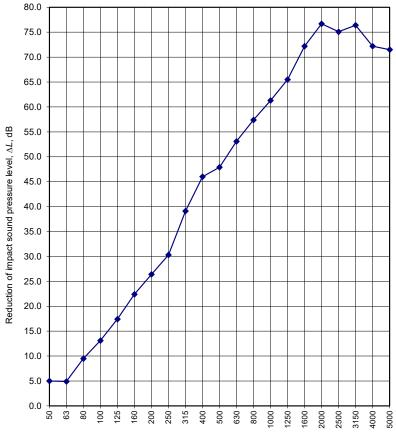
Source chamber: Chamber A, receiving chamber: Chamber B . Test specimen installed by client. Curing times: 15mins

Deviation from standard: The bare test floor used is of uniform thickness for an area of 2.6m x 2.6m. The description of bare test floor given in the full report.

Air temp in the test rooms: 16 °C Air humidity in test rooms: 68 % Receiving room volume: 153 m<sup>3</sup>

	$L_{n,0}$	$\Delta L$
Frequency	One-third	One-third
f	octave	octave
Hz	dB	dB
50	53.2	5.0
63	50.4	4.9
80	56.6	9.5
100	61.0	13.1
125	67.1	17.4
160	65.6	22.4
200	67.9	26.4
250	68.3	30.3
315	70.4	39.1
400	72.9	46.0
500	80.1	47.9
630	76.1	53.1
800	72.2	57.4
1000	73.0	61.3
1250	73.2	65.5
1600	78.6	72.2
2000	78.2	76.7
2500	76.4	75.1
3150	75.5	76.4
4000	72.0	72.2
5000	69.2	71.5

Notes: #N/A = Value not available. **Bold** values are used to calculate  $\Delta L_{\rm w}$ .



Frequency, f, Hz

 $L_{n,0}$  are the bare floor impact sound levels. Rating according to ISO 717-2:

\_

 $\Delta L_{w} = 40 \text{ dB}$ 

 $C_{I,\Delta} = 14 \text{ dB}$ 

 $C_{I,r} = 3 \text{ dB}$ 

 $C_{1.50-2500} = 3 \text{ dB}$ 

These results are based on a test made with an artificial source under laboratory conditions (engineering Method) with the specified reference floor.

No. of test report: **T2119-6**Name of test institute: University of Auckland Acoustics Testing Service.

Date: 18-August-2021

Signature:

len St

